




# **CSBattery Battery Analyse**











View of the CS12-100A with packing a.carton packing b&C Side view and top view, showing the handle












View of exposed in-situ under-lid leaded components of Sample, showing very neat and uniform casting. Note level and consistent strap height. Closer view showing bent terminal straps under





Polarity post

Group bars (straps)

Polarity post



Over-the-wall' intercell connection

Cell compartment walls


Group bars (straps)



Group bars (straps)

Cell compartment walls

Over-the-wall' intercell connection



Very straight and well-aligned plate tabs

Cell compartment walls





Plate separators

Cut plate tabs



Group bar cross sections.

Positive group bar




Group bar cross sections.

Negative group bar




Group bar



Threaded brass insert

Plate tab




Battery lid

Junction glue

Cell wall

Excess glue from Group bar lid-to-case junction



Interconnection post



